
## Star Daze: Block 6

Unfinished block should measure 9.5" (It will be 9" once it is sewn into the quilt)



## **Cutting Instructions**

- From 8 fat quarters (all colors **except pink**), cut one 4.5" square, then cut twice diagonally to make four triangles. You only need one triangle of each color.
- From the PINK fat quarter, cut out one 4.5" square, cut twice diagonally to make four triangles.
- From the color background, cut out (1) 3.5" square, (1) 4" square, and (1) 4.5" square. Cut the 4" square once diagonally to make two triangles and cut the 4.5" square twice diagonally to make four triangles.
- From the white background, cut out (3) 3.5" squares, (1) 4" square, and (1) 4.5" square. Cut the 4" square once diagonally to make two triangles. Cut the 4.5" square twice diagonally to make four triangles.

Red: (1) - 4.5" square

Teal: (1) - 4.5" square

Orange: (1) - 4.5" square

Blue: (1) - 4.5" square

Yellow: (1) - 4.5" square

Purple: (1) - 4.5" square

Green: (1) - 4.5" square

Raspberry: (1) - 4.5" square

(1) - 3.5" square Color bg: (1) - 4" square (1) - 4.5" square (3) - 3.5" square White bg: (1) - 4" square (1) - 4.5" square

Pink: (1) - 4.5" square

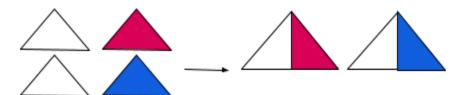
## **Assembly**

• Take the 4" color background triangles and put it with 4" white background triangles; sew together on the longest side to make two half square triangles. Trim so they measure 3.5" square.

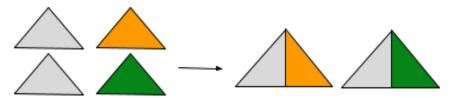


3.5" square

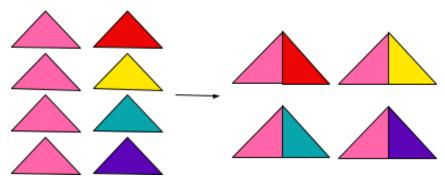
• Pair a 4.5" white background triangle with one of the 4.5" triangles of each of the following colors: raspberry and blue. Sew together on the SHORT side, paying attention to placement of the colors.



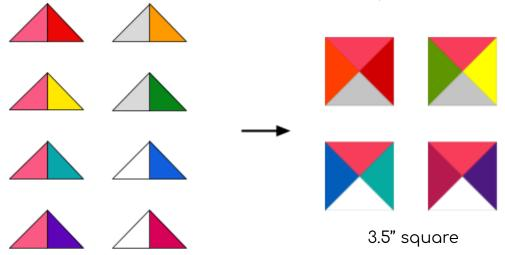
• Pair a 4.5" colored background triangle with one of the 4.5" triangles of each of the following colors: orange and green. Sew together on the SHORT side, paying attention to placement of the colors.




• Pair a 4.5" pink triangle with one of the 4.5" triangles of each of the following colors: red, orange, teal, and purple. Sew together on the SHORT side, paying attention to placement of the colors.



• Pair the following triangles together to make quarter square triangle blocks: Pink/red with C.B./orange, pink/yellow with C.B./green, pink/teal with white/blue, and pink/purple and white/raspberry. Sew on the longest side together. Trim QSTs to 3.5" square.



• Arrange the blocks in 3 rows as shown in the diagram below. Sew together, pressing in direction of the arrows.



• Sew the rows together to form the block. The block should measure 9.5".